

Power Component: C750_B, C751_B

Product Description

The C750_B/C751_B Power Component series is a customizable Load Switch with current protection and soft-start to control in-rush current. Combine the C750_B, C751_B component with other Power Components to create a highly-integrated, custom-defined, AnDAPT AmP™ on-demand power management device.

Features

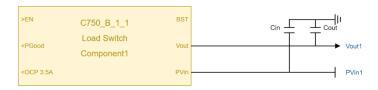
- Output voltage from 0.5V to 5V
- Low RDS_{ON} MOSFET: 30mΩ
- Maximum output current: 6A (AmP8D6)
- Soft-start to control inrush current
 - C750_B: CC soft-start with programmable soft-start current
 - C751_B: CV soft-start with programmable soft-start time
- OCP Current limit protection
- Short-circuit protection (SCP)
- Additional communication capabilities I750, P750
- Power-good flag output and Enable input
- -40°C to +125°C operating junction temperature
- One SIM element used from AmP platform

Applications

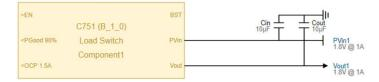
- Reverse-current protection
- · Power isolation; reduce leakage current
- · Protect circuits from inrush current or current spikes
- Reduce power and extend battery life; turn off power to unused circuits

Figure 1: C750_B, C751_B application schematics

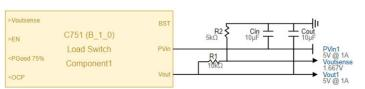
C750 "Internal" Sensing



C751 "Internal" Sensing



C751 "External" Sensing



C750 B vs C751 B Comparison Table

	С750_В	C751_B
Soft-Start	Constant-Current * *Soft-start current programmable	Constant-Voltage* *Soft-start time programmable
Vout Range	0.5V - 5.0V	Internal: 0.5V – 1.8V External: 1.8V – 5.0V

Product Detail

The C750_B/C751_B is a single channel high-side load switch designed for operation from 0.5V to 5.0 V. This load switch provides power domain isolation. The device contains a low on-resistance, N-channel MOSFET that supports more than 6A of continuous current and minimizes power loss. In addition, the device features over current and over voltage protection to protect the device against fault conditions.

The C750_B/C751_B is designed to cover the voltage range 0.5V to 5V.

The Load Switch is controlled by an on and off input, which is capable of interfacing directly with low-voltage control signals. The integrated linear Scalable Integrated MOSFET (SIM) provides up to 6A, output current. The maximum current is defined by the AmP device selected. The integrated current sense provides over-current protection (OCP).

The C750_B/C751_B has control and status pins including an enable input, a power-good output. The Load Switch parameters are specified by the power engineer using AnDAPT's cloud-based WebAmp™ development software.

Part number	AmP Platform	IOUT Max	VOUT Max
C750_B, C751_B*	AmPxD6	6A	5.0V

^{*} The C751 requires an external resistor divider to sense the Vout when Vout is > 1.8V

Pin Description Table

Port Name	Analog/ Digital	Input/ Output	Description
Pvin	Analog	I/P	Power switch input voltage
V _{оит}	Analog	O/P	Power switch output voltage
Voutsense	Analog	I/P	(C751 only) Vout sensing
BST	Analog	I/P	Should be left floating.
EN	Digital	I/P	Enable input, logic high turns on power switch.
PGood	Digital	O/P	Power Good indicator. Turns High when output voltage reach 85% of V _{OUT}
ОСР	Digital	O/P	Over Current Indicator Turns high when current exceeds OCP level

System Characteristics

<u>Table 1</u>: lists the system characteristics for the C750_B/C751_B Power Component when implemented in an AnDAPT AmP device.

Table 1: System Characteristics

Parameters	Min	Тур	Max	Units
Input voltage (C750_B, C751_B)	0.6		5	V
Output Current (IOUT)			6	Α
Output MOSFET switch (R _{DS(on)})		30		mΩ
Current Limit – OCP (C750_B, C751_B)	Іоит		7	Α
Overvoltage protection trip point range (OVP) C750_B, C751_B		V _{ОUТ} + 1V		V

For other device specifications, see the AnDAPT AmP Platform datasheet.

Customizable Options

<u>Table 2</u> lists the various customizable options available for the C750_B/C751_B Power Component. These options are set graphically in the WebAmp development software.

Table 2: C750_B, C751_B Customizable Options

Option	Units
Input/Output voltage	V
Output Current	Α
Enable OCP output to signal when overcurrent protection is triggered	On/Off
Overcurrent protection level (Iout+1A)	Α
Enable soft start	On/Off
Soft-Start Current (C710 only)	Α
Soft-Start Time (C711 only)	ms
Use optional PGood output to signal "power good"	On/Off

Advanced Capabilities and Options

Table 3 lists derivatives of the C750_B/C751_B component with additional capabilities plus other similar components potentially suitable for this application.

Table 3: C750_B, C751_B Advanced Capabilities Options

Description	Part Number
Standard Pro Series version (this component)	C750_B, C751_B
Add external control via I ² C bus interface	1750
Add telemetry and dynamic voltage scaling via DVS interface	P750